



OKLAHOMA HORSE RACING COMMISSION AUDIT REPORT OF GAMING OPERATIONS WILL ROGERS DOWNS AND REMINGTON PARK

Contract Audit

September 2023

Cindy Byrd, CPA
State Auditor & Inspector

OKLAHOMA HORSE RACING COMMISSION AUDIT REPORT OF GAMING OPERATIONS WILL ROGERS DOWNS AND REMINGTON PARK SEPTEMBER 2023



Cindy Byrd, CPA | State Auditor & Inspector

2300 N. Lincoln Blvd., Room 123, Oklahoma City, OK 73105 | 405.521.3495 | www.sai.ok.gov

October 9, 2023

TO THE MEMBERS OF THE OKLAHOMA HORSE RACING COMMISSION

Transmitted herewith is the Audit Report of Gaming Operations for Will Rogers Downs and Remington Park for the month of September 2023. The report is the result of our monitoring and data accumulation in accordance with the State Auditor and Inspector's contract with the Oklahoma Horse Racing Commission (OHRC) and Title 3A of the Oklahoma Statutes for Gaming.

The goal of the State Auditor and Inspector is to promote accountability and fiscal integrity in state and local government. Maintaining our independence as we provide this service to the taxpayers of Oklahoma is of utmost importance.

We wish to take this opportunity to express our appreciation for the assistance and cooperation extended to our Office during our engagement.

Sincerely,

CINDY BYRD, CPA

OKLAHOMA STATE AUDITOR & INSPECTOR

TABLE OF CONTENTS

	PAGE
STATE AUDITOR AND INSPECTOR LETTER	4
TOTAL GAMING REVENUE	5
COMPARISON OF PRIOR MONTH AND PRIOR YEAR	6
YEAR TO DATE GAMING TOTALS	7
WILL ROGERS DOWNS REVENUE	8
REMINGTON PARK REVENUE	9
PRIOR TWEI VE MONTH GRAPH	10



Cindy Byrd, CPA | State Auditor & Inspector

2300 N. Lincoln Blvd., Room 123, Oklahoma City, OK 73105 | 405.521.3495 | www.sai.ok.gov

TO THE MEMBERS OF THE OKLAHOMA HORSE RACING COMMISSION

We performed an audit in accordance with the OHRC Gaming Contract and Title 3A of the Oklahoma Statutes for Gaming. The information presented in this report is derived from gaming data obtained from the gaming vendors and licensees located at Will Rogers Downs and Remington Park for the month of September 2023.

Because our procedures do not constitute an audit conducted in accordance with generally accepted auditing standards, we do not express such an opinion on the information. This report relates only to this information and does not extend to any financial statements of the racetracks or racinos.

In planning and performing these procedures, we considered the internal control structure of the gaming departments; however, our procedures were substantially less in scope than the procedures we would have applied if we had been engaged to express an opinion on the internal controls. Accordingly, we do not express an opinion on their internal control structure.

Sincerely,

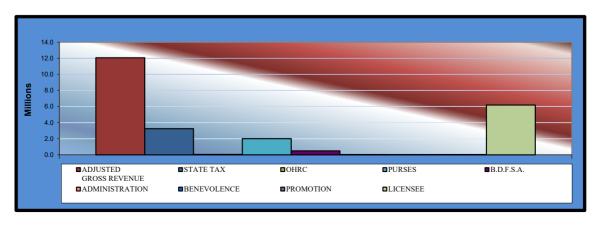
CINDY BYRD, CPA

OKLAHOMA STATE AUDITOR & INSPECTOR

October 9, 2023

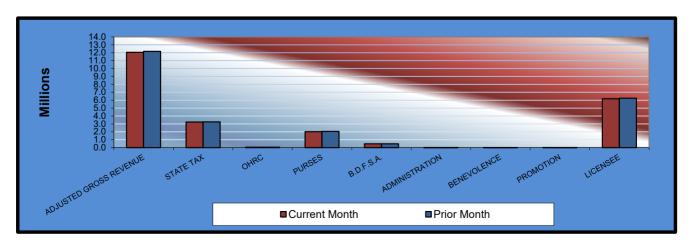
Gaming at Oklahoma Horse Racing Tracks Will Rogers Downs and Remington Park Total Gaming Revenue September 2023

		WILL ROGERS	REMINGTON		
	TOTAL	DOWNS	PARK		
Gaming Days This Month	60	30	30		
Curring Bays Trill Month	00	00	00		
Adjusted Gross Revenue	\$12,057,625.09	\$1,864,593.80	\$10,193,031.29		
State Tax					
General Revenue Fund	389,324.26	22,375.13	366,949.13		
Education Reform	2,855,044.51	164,084.25	2,690,960.26		
Oklahoma Horse Racing Commission	60,288.12	9,322.96	50,965.16		
Purse Fund					
<u>Purses</u>					
Thoroughbred	1,051,584.04	241,301.76	810,282.28		
Quarterhorse	859,579.41	220,915.93	638,663.48		
Paint & Appaloosa	102,554.75	24,546.21	78,008.54		
Breeding Development Fund					
Special Account					
Thoroughbred	200,238.13	29,122.62	171,115.51		
Quarterhorse	267,060.55	22,466.02	244,594.53		
Paint & Appaloosa	22,627.46	2,496.22	20,131.24		
<u>Administration</u>					
Thoroughbred	12,839.20	2,773.58	10,065.62		
Quarterhorse	11,555.28	2,496.22	9,059.06		
Paint & Appaloosa	1,283.92	277.36	1,006.56		
Benevolence					
Thoroughbred	6,419.60	1,386.79	5,032.81		
Quarterhorse	5,777.64	1,248.11	4,529.53		
Paint & Appaloosa	641.96	138.68	503.28		
<u>Promotions</u>					
Thoroughbred	12,839.20	2,773.58	10,065.62		
Quarterhorse	11,555.28	2,496.22	9,059.06		
Paint & Appaloosa	1,283.92	277.36	1,006.56		
Licensee	\$6,185,127.86	\$1,114,094.80	\$5,071,033.06		



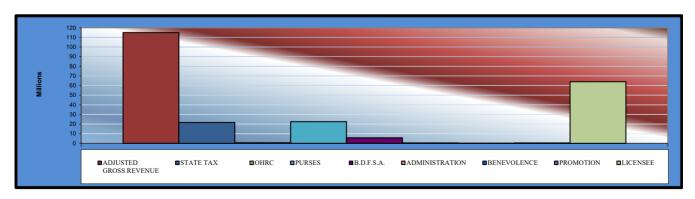
Gaming at Oklahoma Horse Racing Tracks Will Rogers Downs and Remington Park Comparison of Prior Month and Prior Year September 2023

	TOTAL	PRIOR MONTH	% CHANGE	September 2022	% CHANGE
Gaming Days	60	62	-3.23%	60	0.00%
Adjusted Gross Revenue	\$12,057,625.09	\$12,171,962.15	-0.94%	\$12,224,291.40	-1.36%
State Tax					
General Revenue Fund	389,324.26	390,508.67	-0.30%	403,429.21	-3.50%
Education Reform	2,855,044.51	2,863,730.34	-0.30%	2,958,480.89	-3.50%
Oklahoma Horse Racing					
Commission	60,288.12	60,859.82	-0.94%	61,121.46	-1.36%
Purse Fund					
<u>Purses</u>					
Thoroughbred	1,051,584.04	1,066,770.90	-1.42%	1,047,975.05	0.34%
Quarterhorse	859,579.41	873,562.36	-1.60%	851,170.52	0.99%
Paint & Appaloosa	102,554.75	104,103.02	-1.49%	101,969.10	0.57%
Breeding Development Fund					
Special Account					
Thoroughbred	200,238.13	202,014.80	-0.88%	203,430.74	-1.57%
Quarterhorse	267,060.55	268,344.77	-0.48%	275,094.67	-2.92%
Paint & Appaloosa	22,627.46	22,775.56	-0.65%	23,171.49	-2.35%
<u>Administration</u>					
Thoroughbred	12,839.20	13,013.19	-1.34%	12,834.93	0.03%
Quarterhorse	11,555.28	11,711.87	-1.34%	11,551.44	0.03%
Paint & Appaloosa	1,283.92	1,301.32	-1.34%	1,283.49	0.03%
<u>Benevolence</u>					
Thoroughbred	6,419.60	6,506.59	-1.34%	6,417.46	0.03%
Quarterhorse	5,777.64	5,855.93	-1.34%	5,775.72	0.03%
Paint & Appaloosa	641.96	650.65	-1.34%	641.74	0.03%
<u>Promotions</u>					
Thoroughbred	12,839.20	13,013.19	-1.34%	12,834.93	0.03%
Quarterhorse	11,555.28	11,711.87	-1.34%	11,551.44	0.03%
Paint & Appaloosa	1,283.92	1,301.32	-1.34%	1,283.49	0.03%
Licensee	\$6,185,127.86	\$6,254,225.98	-1.10%	\$6,234,273.63	-0.79%



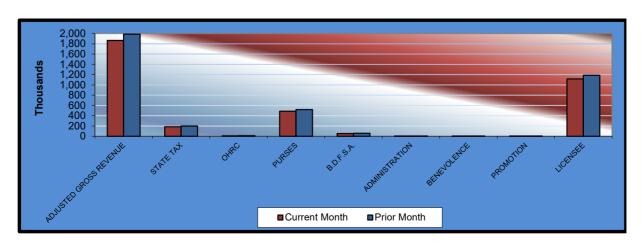
Gaming at Oklahoma Horse Racing Tracks Will Rogers Downs and Remington Park Year to Date Gaming Totals Comparison September 2023

	WILL ROGERS	REMINGTON	2023	2022	%
	DOWNS	PARK	TOTAL	TOTAL	CHANGE
Gaming Days This Year	273	273	546	546	0.00%
Adjusted Gross Revenue	<u>\$16,744,292.61</u>	\$98,299,795.07	<u>\$115,044,087.68</u>	<u>\$114,019,180.53</u>	0.90%
State Tax					
General Revenue Fund	200,931.50	2,398,792.63	2,599,724.13	2,576,701.53	0.89%
Education Reform	1,473,497.75	17,591,145.89	19,064,643.64	18,895,811.44	0.89%
Oklahoma Horse Racing Commission	83,721.46	491,498.98	575,220.44	570,095.90	0.90%
Purse Fund					
<u>Purses</u>					
Thoroughbred	1,949,420.79	9,826,719.34	11,776,140.13	11,665,774.25	0.95%
Quarterhorse	1,784,728.36	7,745,407.98	9,530,136.34	9,433,616.69	1.02%
Paint & Appaloosa	198,303.17	946,050.65	1,144,353.82	1,133,320.55	0.97%
Breeding Development Fund					
Special Account					
Thoroughbred	235,274.91	2,075,207.81	2,310,482.72	2,293,948.53	0.72%
Quarterhorse	181,497.79	2,966,326.46	3,147,824.25	3,130,133.78	0.57%
Paint & Appaloosa	20,166.41	244,142.09	264,308.50	262,651.77	0.63%
<u>Administration</u>					
Thoroughbred	22,407.15	122,071.06	144,478.21	143,176.64	0.91%
Quarterhorse	20,166.41	109,863.94	130,030.35	128,859.00	0.91%
Paint & Appaloosa	2,240.71	12,207.09	14,447.80	14,317.66	0.91%
<u>Benevolence</u>					
Thoroughbred	11,203.55	61,035.52	72,239.07	71,588.32	0.91%
Quarterhorse	10,083.20	54,931.97	65,015.17	64,429.49	0.91%
Paint & Appaloosa	1,120.36	6,103.55	7,223.91	7,158.82	0.91%
<u>Promotions</u>					
Thoroughbred	22,407.15	122,071.06	144,478.21	143,176.64	0.91%
Quarterhorse	20,166.41	109,863.94	130,030.35	128,859.00	0.91%
Paint & Appaloosa	2,240.71	12,207.09	14,447.80	14,317.66	0.91%
Licensee	\$10,504,714.82	\$53,404,148.02	\$63,908,862.84	\$63,341,242.86	0.90%



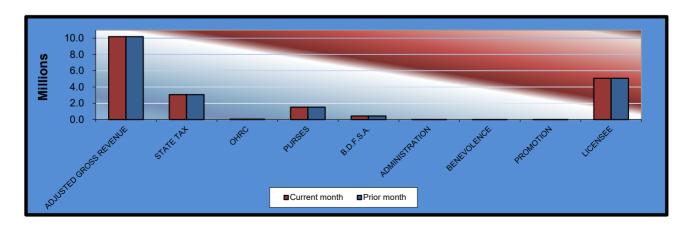
Gaming at Oklahoma Horse Racing Tracks Will Rogers Downs and Remington Park Will Rogers Downs Revenue September 2023

Will Rogers Downs	CURRENT MONTH 30	PRIOR MONTH 31	% <u>CHANGE</u> -3.23%	September 2022 30	% CHANGE 0.00%
Gaming Days	30	31	-3.23 //	30	0.0076
Adjusted Gross Revenue	\$1,864,593.80	\$1,986,748.15	-6.15%	\$1,526,886.59	22.12%
State Tax					
General Revenue Fund	22,375.13	23,840.97	-6.15%	18,322.64	22.12%
Education Reform	164,084.25	174,833.84	-6.15%	134,366.02	22.12%
Oklahoma Horse Racing					
Commission	9,322.96	9,933.74	-6.15%	7,634.44	22.12%
Purse Fund Purses					
Thoroughbred	241,301.76	257,110.05	-6.15%	197,598.22	22.12%
Quarterhorse	220,915.93	235,388.68	-6.15%	180,904.57	22.12%
Paint & Appaloosa	24,546.21	26,154.30	-6.15%	20,100.52	22.12%
Breeding Development Fund	21,010.21	20,101.00	0.1070	20,100.02	22.1270
Special Account					
Thoroughbred	29,122.62	31,030.52	-6.15%	23,848.06	22.12%
Quarterhorse	22,466.02	23,937.83	-6.15%	18,397.07	22.12%
Paint & Appaloosa	2,496.22	2,659.76	-6.15%	2,044.12	22.12%
Administration	,	,		, -	
Thoroughbred	2,773.58	2,955.29	-6.15%	2,271.24	22.12%
Quarterhorse	2,496.22	2,659.76	-6.15%	2,044.12	22.12%
Paint & Appaloosa	277.36	295.53	-6.15%	227.12	22.12%
<u>Benevolence</u>					
Thoroughbred	1,386.79	1,477.64	-6.15%	1,135.62	22.12%
Quarterhorse	1,248.11	1,329.88	-6.15%	1,022.06	22.12%
Paint & Appaloosa	138.68	147.76	-6.15%	113.56	22.12%
<u>Promotions</u>					
Thoroughbred	2,773.58	2,955.29	-6.15%	2,271.24	22.12%
Quarterhorse	2,496.22	2,659.76	-6.15%	2,044.12	22.12%
Paint & Appaloosa	277.36	295.53	-6.15%	227.12	22.12%
Licensee	\$1,114,094.80	\$1,187,082.02	-6.15%	\$912,314.73	22.12%



Gaming at Oklahoma Horse Racing Tracks Will Rogers Downs and Remington Park Remington Park Revenue September 2023

Remington Park	CURRENT	PRIOR	%	September	%
Gaming Days	<u>MONTH</u> 30	<u>MONTH</u> 31	<u>CHANGE</u> -3.23%	<u>2022</u> 30	<u>CHANGE</u> 0.00%
Gairling Days	30	31	-5.2570	30	0.0070
Adjusted Gross Revenue	\$10,193,031.29	10,185,214.00	0.08%	\$10,697,404.81	-4.71%
, rajustou Grees rrevenue	ψ10,100,001. <u>2</u> 0	10,100,211.00	0.0070	ψ10,001,101.01	170
State Tax					
General Revenue Fund	366,949.13	366,667.70	0.08%	385,106.57	-4.71%
Education Reform	2,690,960.26	2,688,896.50	0.08%	2,824,114.87	-4.71%
Oklahoma Horse Racing					
Commission	50,965.16	50,926.08	0.08%	53,487.02	-4.71%
	00,000.10	00,020.00	0.0070	00, 107.02	170
Purse Fund					
<u>Purses</u>					
Thoroughbred	810,282.28	809,660.85	0.08%	850,376.83	-4.71%
Quarterhorse	638,663.48	638,173.68	0.08%	670,265.95	-4.71%
Paint & Appaloosa	78,008.54	77,948.72	0.08%	81,868.58	-4.71%
Breeding Development Fund					
Special Account					
Thoroughbred	171,115.51	170,984.28	0.08%	179,582.68	-4.71%
Quarterhorse	244,594.53	244,406.94	0.08%	256,697.60	-4.71%
Paint & Appaloosa	20,131.24	20,115.80	0.08%	21,127.37	-4.71%
<u>Administration</u>					
Thoroughbred	10,065.62	10,057.90	0.08%	10,563.69	-4.71%
Quarterhorse	9,059.06	9,052.11	0.08%	9,507.32	-4.71%
Paint & Appaloosa	1,006.56	1,005.79	0.08%	1,056.37	-4.72%
Benevolence					
Thoroughbred	5,032.81	5,028.95	0.08%	5,281.84	-4.71%
Quarterhorse	4,529.53	4,526.05	0.08%	4,753.66	-4.71%
Paint & Appaloosa	503.28	502.89	0.08%	528.18	-4.71%
<u>Promotions</u>					
Thoroughbred	10,065.62	10,057.90	0.08%	10,563.69	-4.71%
Quarterhorse	9,059.06	9,052.11	0.08%	9,507.32	-4.71%
Paint & Appaloosa	1,006.56	1,005.79	0.08%	1,056.37	-4.72%
Licensee	\$5,071,033.06	\$5,067,143.96	0.08%	\$5,321,958.90	-4.71%



Gaming at Oklahoma Horse Racing Tracks Will Rogers Downs and Remington Park Prior Twelve Month Graph September 2023

